MATERIAL: 316L STAINLESS STEEL, NICKEL BRAZED.
PRODUCT CONTACT SURFACE FINISH CODE PER ASME-BPE:

SF1: 20 μ in. (.5 μ m) Ra MAX SF4: 15 μ in. (.4 μ m) Ra MAX, ELECTROPOLISHED.

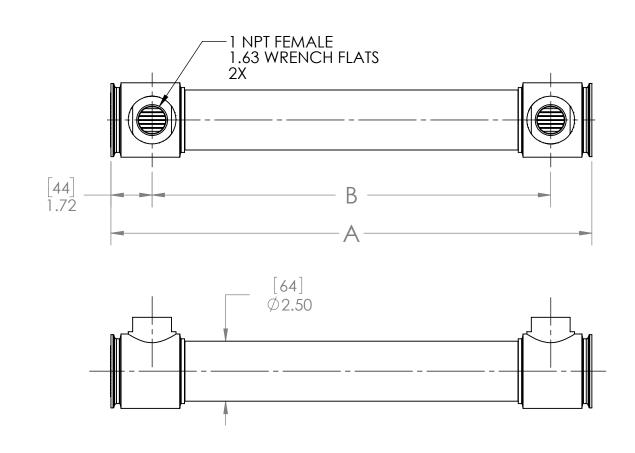
- ALL EXTERNAL SURFACES SATIN FINISH.
- MAXIMUM OPERATING CONDITIONS:

PRESSURE: TUBESIDE - 600 psi (41 bar) SHELLSIDE - 400 psi (28 bar)

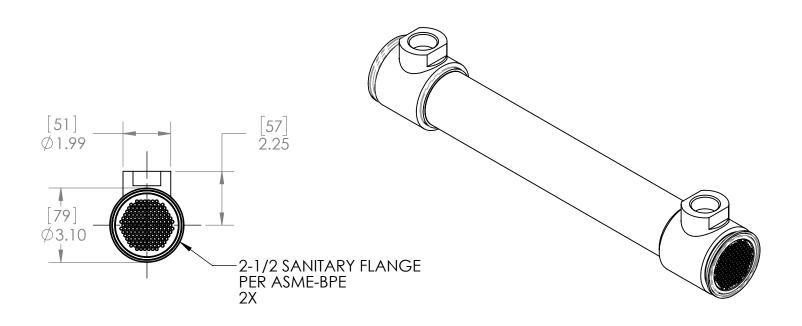
(REFER TO SANITARY CLAMP MANUFACTURER

FOR CLAMP PRESSURE RATING)

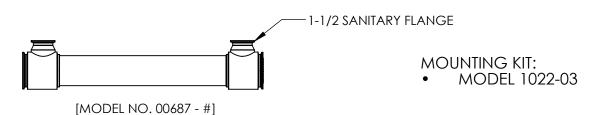
- TEMPERATURE: 800°F (425°C)
 PRESSURE FOR STEAM SERVICE: 125 psi (8.6 bar)
- FLUID TEMPERATURE DIFFERENCE: $(T_{HOT})_{AVE} - (T_{COLD})_{AVE} \leq 125^{\circ}F (70^{\circ}C)$
- FULLY DRÁINABLE ÓN TUBESIDE.
- MATERIAL AND PROCESS CERTIFICATIONS PROVIDED.



- #	TUBE	TUBE LENGTH		PRODUCT CONTACT	DIMA		DIM B		WEIGHT EMPTY		TRANSFER AREA	
	COUNT	in	mm	SURFACE FINISH (NOTE 2)	in	mm	in	mm	lb	kg	ft²	m²
- 01	163	10.00	254	SF4	10.04	255	6.61	168	8.4	3.8	4.19	0.39
- 02		15.00	381		15.04	382	11.61	295	10.2	4.6	6.41	0.60
- 03		20.00	508		20.04	509	15.61	396	12	5.4	8.64	0.80
- 04		10.00	254	SF1	10.04	255	6.61	168	8.4	3.8	4.19	0.39
- 05		15.00	381		15.04	382	11.61	295	10.2	4.6	6.41	0.60
- 06		20.00	508		20.04	509	15.61	396	12	5.4	8.64	0.80
-13	37	10.00	254	SF4	10.04	255	6.61	168	8.8	4.0	1.87	0.17
-14		15.00	381		15.04	382	11.61	295	10.8	4.9	2.85	0.26
-15		20.00	508		20.04	509	16.61	422	12.8	5.8	3.83	0.36
-16		10.00	254	SF1	10.04	255	6.61	168	8.8	4.0	1.87	0.17
-17		15.00	381		15.04	382	11.61	295	10.8	4.9	2.85	0.26
-18		20.00	508		20.04	509	16.61	422	12.8	5.8	3.83	0.36
-19	163	25.00	635	SF4	25.04	636	21.61	549	14	6.4	10.86	1.01
-20		30.00	762		30.04	763	26.61	676	15.8	7.2	13.08	1.22
-21		25.00	635	SF1	25.04	636	21.61	549	14	6.4	10.86	1.01
-22		30.00	762		30.04	763	26.61	676	15.8	7.2	13.08	1.22
-23	- 37	30.00	762	SF4	30.04	763	26.61	676	16.8	7.6	5.80	0.54
-24		30.00	762	SF1	30.04	763	26.61	676	16.8	7.6	5.80	0.54
-25	163	40.00	1016	SF4	40.04	1017	36.61	930	19	8.6	17.78	1.65
-26		40.00	1016	SF1	40.04	1017	36.61	930	19	8.6	17.78	1.65
-27		6.21	157.73		6.25	159	2.82	72	8.4	3.8	2.60	0.24



ALSO AVAILABLE



ALL DIMENSIONS ARE IN INCHES [mm]

PROPRIETARY AND CONFIDENTIAL

THE INFORMATION CONTAINED IN THIS DOCUMENT IS THE SOLE PROPERTY OF EXERGY, LLC. ANY REPRODUCTION, DISCLOSURE, OR USE, IN PART OR AS A WHOLE, WITHOUT THE WRITTEN PERMISSION OF EXERGY, LLC IS PROHIBITED.

PRODUCT SPECIFICATIONS SUBJECT TO CHANGE WITHOUT NOTICE. MANUFACTURER ASSUMES NO LIABILITY FOR MISUSE OR ABUSE OF PRODUCT. SPECIFIC WARRANTY INFORMATION IS AVAILABLE UPON REQUEST.

THIRD ANGLE **PROJECTION**



320 ENDO BLVD. GARDEN CITY, NY 11530 USA (516)832-9300 www.exergyllc.com

1 OF 1

SHELL & TUBE HEAT EXCHANGER **60 SERIES SANITARY** SINGLE TUBESHEET, 1 NPT

MODEL NO.

00686 - #

DATE 2/14/2018 | SCALE | 1:4 | SHEET

#