

## The Proof is in the Performance

#### Innovative Solutions to Satisfy Your Needs

We have the capabilities, knowledge and experience to effectively evaluate application requirements and apply and/ or customize our high quality mixing equipment to provide innovative mixing solutions that:

- Perform consistently
- Minimize maintenance costs and downtime
- Provide long service life
- Optimize total cost of ownership


We market our side entering agitators under the Chemineer™ and Prochem™ brand names. Side entering agitators as compared to top entering agitators typically:

- Utilize higher HP at faster rotational
- Mount easily to the side of vessel with a simple pipe leg support on tie rods
- Have shorter shaft lengths and weigh less

#### The Mixing Technologies Difference

The extensive line of Chemineer and Prochem side entering agitators offers numerous benefits to the customer not often found in competitive equipment including:

- Application versatility proprietary ChemScale™ method for effective agitator selection with both gear or belt driven configurations
- Proven performance and extended service life—heavy duty bearings and shafts
- Optimal mixing efficiency high performance impeller options
- Ease of maintenance—tank shut off devices and multiple sealing options



Prochem side entering agitators satisfy critical mixing applications worldwide







PR



MD

### **Drive Choices for Application Versatility**

We manufacture and market both gear driven and belt driven, side entering agitators with over 60 years of field proven performance. Designed for demanding applications

in Pulp and Paper, Flue Gas Desulphurization (FGD), Biofuel, Petroleum Blending and Storage, BS&W and CPI vessels to name but a few, these agitators provide rugged dependability, application versatility and easy, economical maintenance.

We offer three side entering agitator designs to meet the specific requirements of your applications. The HS agitators feature a spiral bevel gear driven design for demanding applications that include significant fluctuations in load. The PB agitators feature a belt driven design that incorporates a pillow block bearing configuration for economical performance and easy maintenance. The MD agitators also feature a belt driven design, but incorporate an innovative bearing cartridge configuration that protects the bearings from the process fluids.



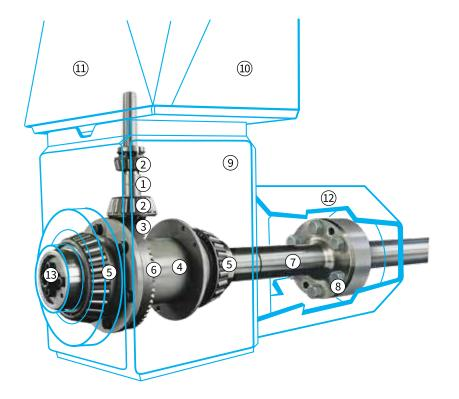
## Chemineer Gear Driven Agitator Advantages

The HS gear driven, side entering agitators offer ruggedness and dependability in an extensive range of applications. Designed for maximum service life, the HS agitators use precision machined, surface hardened spiral bevel gear sets, high capacity tapered roller bearings and heavy duty output shafts.

#### Features and Benefits

Features	Benefits

Design Parameters	Four standard sizes ranging from 1 to 75 HP     Custom designs available for higher HP     applications	• Extensive power options to satisfy a variety of applications		
	Two standard output speeds  350 and 230 rpm for 60 Hz designs  290 and 190 rpm for 50 Hz designs	Application versatility to meet specific requirements		
	Hardened spiral bevel gearing	Higher power transfer efficiency than other types of gearing for heavy duty performance     Generates less heat for long service life		
Gearing and Bearings	All gears load rated per AGMA standards and inspected to AGMA Quality 10 levels	High quality ensures performance to meet all demands		
	High capacity, tapered roller bearings used throughout	Exceptional wear resistance and long service life     Rated at a minimum of 30,000 hour L-10 bearing life     All bearings mounted on carriers for easy maintenance		



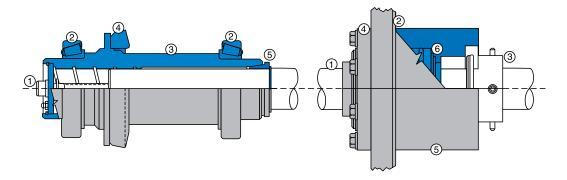
### Gearbox Components

- 1 Spiral bevel pinion shaft
- 2 High speed shaft bearings
- 3 Spiral bevel pinion
- 4 Hollow shaft
- 5 Low speed shaft bearings
- 6 Spiral bevel gear
- 7 Drive shaft
- 8 Extension shaft coupling (with mechanical seal only)
- 9 Housing
- 10 Motor bracket
- 12 Coupling guard
- 13 Pedestal
- 14 Retract mechanism

## Features and Benefits

Features Benefits

	• Large low speed shaft	Resists deflection and prevents gear misalignment				
	• Rugged, high quality extension shaft	Minimizes deflection for excellent sealing and extended seal life				
Shafts and Seals	Output shafts available in carbon steel,     304 stainless steel, 316 stainless steel and     other alloys	Application versatility to meet a wide range of applications				
	Packed stuffing box and single, split or double mechanical seals and slurry seal are available	Shaft sealing options provide versatility to cost effectively meet customer preferences				
	• Easy seal change out	Improves uptime of your process				
	Drive housing, motor bracket and pedestals are all fabricated from steel plate, machine welded and precision machined	<ul> <li>Reduces noise level</li> <li>Rugged protection of gearing for long service life</li> <li>Accurate bearing alignment</li> </ul>				
Housing and Lubrication	Compact, right angle configuration	Takes up less space     Minimizes overhung load and reduces nozzle reinforcement requirements				
	Splash lubricated	Ensures vital lubrication to gears and bearings at all operating speeds for long service life				
	Double lip seals on drive shafting	Prevent oil loss or contaminant infiltration for long service life				
Tank Shut Off	A standard tank shut off device contains vessel contents during routine maintenance	No need to disassemble the agitator for routine maintenance to minimize downtime and cost				



#### **Drive Internals**

- 1 Retract bolt assembly
- 2 Bearings
- 3 Hollow drive shaft
- 4 Spiral bevel gear
- **5** Split tapered collar
- 6 Spiral bevel gear

#### Shaft Seal

- 1 Extension shaft
- 2 Mounting flange
- 3 Shut off collar
- 4 Cartridge seal
- 5 Housing (integral with mounting flange)
- 6 Throttle bushing



# Gear Driven Agitator Dimensions

### **Agitator Dimensions**

Case Size	1	2	3	4	
В	11"	11"	14"	17.25"	
С	6.5"	6.5"	8.5"	10.5"	
D	25.5"	25.5"	32.125"	38.5"	
E	19.75"	19.75"	25"	28.75"	
F	8"	8"	12"	12"	
G	5.125"	5.125"	7.0625"	9.3125"	
Н	10.25"	10.25" 14.125"		18.625"	
J	26"	26"	33"	38"	
V	2"	2"	3"	3.5"	

#### **Motor Dimensions**

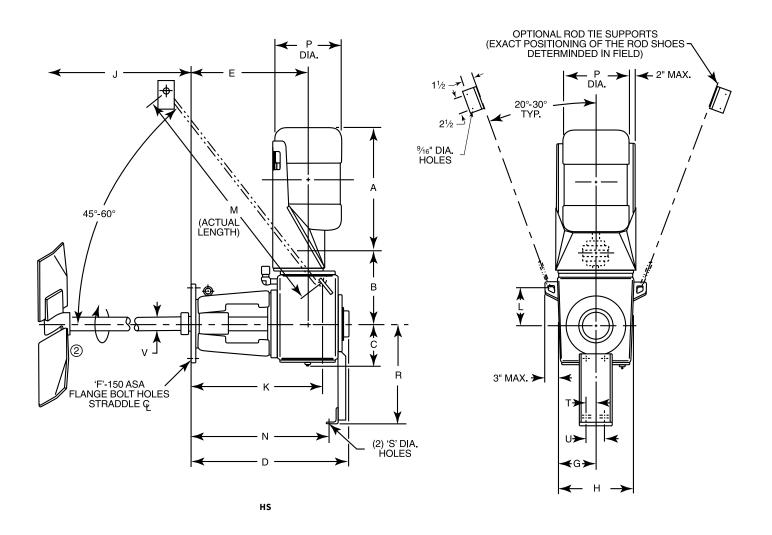
(for totally enclosed and explosion proof 1750 rpm motors)

1150 rpm         1750 rpm         Frame rpm         A         P           1         1         143T         12.25"         7.75"           1         1.5, 2         145T         13"         7.75"           1.5         3         182T         14.375"         9.25'           2         5         184T         15.375"         9.25'           3         7.5         213T         18"         11"           5         10         215T         29.5"         11"           7.5         15         254T         22.875"         12.75           10         20         256T         24.625"         12.75		
1         1.5,2         145T         13"         7.75"           1.5         3         182T         14.375"         9.25"           2         5         184T         15.375"         9.25"           3         7.5         213T         18"         11"           5         10         215T         29.5"         11"           7.5         15         254T         22.875"         12.75           10         20         256T         24.625"         12.75		
1     1.5,2     145T     13"       1.5     3     182T     14.375"       2     5     184T     15.375"       3     7.5     213T     18"       5     10     215T     29.5"       7.5     15     254T     22.875"       10     20     256T     24.625"		
2         5         184T         15.375"         9.25"           3         7.5         213T         18"         11"           5         10         215T         29.5"         11"           7.5         15         254T         22.875"         12.75           10         20         256T         24.625"         12.75		
2     5     184T     15.375"       3     7.5     213T     18"     11"       5     10     215T     29.5"     11"       7.5     15     254T     22.875"     12.75       10     20     256T     24.625"     12.75		
5 10 215T 29.5" 11" 7.5 15 254T 22.875" 10 20 256T 24.625" 12.75		
5 10 215T 29.5" 7.5 15 254T 22.875" 10 20 256T 24.625"		
10 20 256T 24.625" 12.75		
10 20 256T 24.625"	,	
	,	
15 25 284T 26.625"		
20 30 286T 28.125" 14.5'		
25 40 324T 39.625" 16.87	7511	
30 50 326T 31.125"	5	
40 60 364T 32.5"		
50 75 365T 33.5" 18.5°	18.5"	

#### **Mounting Dimensions**

Case Size	1	2	3	4	
K	20.75"	20.75"	27.125"	31.625"	
L	6.25"	6.25"	7.75"	9.875"	
М	66"-72"	66"-72"	78"-84"	90"-96"	
N	21.375"	21.375"	27.6875"	33.5"	
R	27"	27"	34"	37"	
s	0.4375"	0.4375"	0.5625"	0.6875"	
Т	2"	2"	2.25"	2.5"	
U	4"	4"	4.5"	5"	

- ① 230 rpm units use 1150 rpm motors; 350 rpm units use 1750 rpm motors
- ② Impeller diameter and other options to suit application



## Prochem Belt Driven Agitator Advantages

The PB and MD belt driven, side entering agitators provide easy to maintain configurations that minimize downtime and maintenance costs. Field proven performance for over 40 years makes Prochem agitators the ideal choice for a broad range of applications.

### Features and Benefits

Features	Benefits

	Standard belt drive service factor is 1.3 with optional 1.5 and 2.0 available	Aligns with customers' equipment specification requirements
Design Parameters	Up to 300 HP as standard with designs up to 400 HP available (PB); up to 250 HP as standard with designs up to 500 HP available (MD)	• Extensive power options to satisfy a variety of applications
	Wetted parts available in many highly corrosion resistant materials including 316 stainless steel, 317L stainless steel, hastelloy C or titanium and other alloys available as needed	Corrosive and abrasive environments can be easily handled     Extends service life of wetted parts     Can meet a wide range of application requirements
	Pillow block bearing configuration (PB)	No field alignment of bearings or packing needed due to prealignment on integral mounting base Easily accessible bearings access for economical maintenance
Bearings	Enclosed bearing cartridge configuration (MD)	Innovative design allows quick and easy replacement of bearings as a unit to reduce downtime
	• Minimum B-10 bearing life of 100,000 hours	Long bearing life for low cost of ownership
	Bearing shields and slingers are standard	Protects bearings from the process fluid for long bearing life



Pillow Block Assembly



Bearing Cartridge



### Features and Benefits

Features Benefits

	Shaft diameters up to 7 inches	Wide range of shaft options increases application versatility				
Shafts and Seals	Shafts designed to handle up to 10 times the normal operating load at full torque	Optimal performance and long service life in the most difficult applications				
	Packed stuffing box and single, split or double mechanical seals are available	Shaft sealing options provide versatility to cost effectively meet customer preferences				
	Chrome plated shaft sleeves are available	Extends shaft life in highly corrosive or abrasive applications to minimize costs				
	• Ultra VX belts and sheaves are used on both the PB and MD agitators	Provides economical power transmission with shock absorbing capability for optimal performance and long life				
Belt Drives and Guards	Made to OSHA standards	Ensures operational safety of belt driven equipment				
	Ample ventilation regulates temperature	Cooler running agitators extend service life for low total cost of ownership				
	Guards on units with 3 inch or larger shafts contain access holes for adjusting belts	Quick and easy maintenance reduces costs				
Housing and Mounts	Designed to withstand severe loads many times that of typical application requirements	Quality construction extends service life				
Tank Shut Off	Optional tank shut off device contains vessel contents during routine maintenance	No need to disassemble the agitator for routine maintenance to minimize downtime and cost				



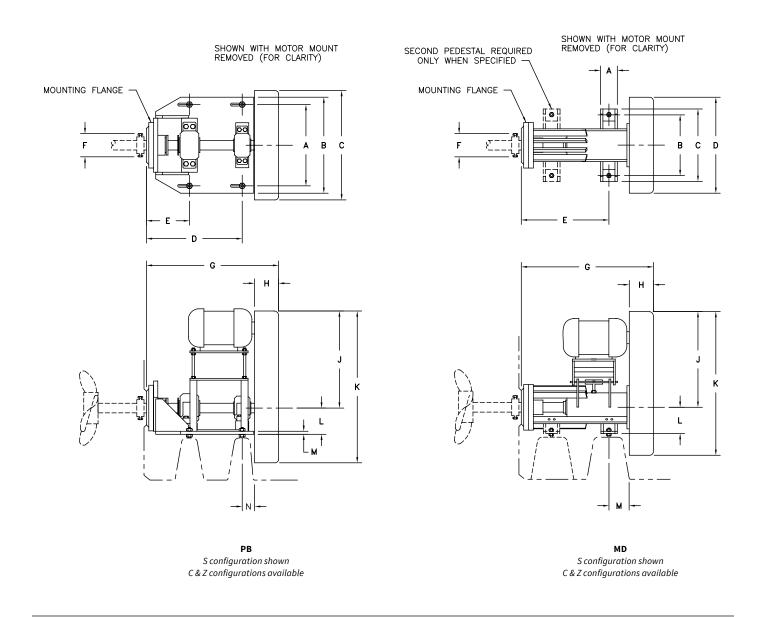
Tank Shut Off

# Belt Driven Agitator Dimensions

### Agitator Dimensions

Model	A	В	с	D	F	F	G	н	J	К	L	М	N	Net Weight
20PB1S	20.5"	23.0"	23.0"	22.3"	8.6"	5.8"	34.3"	8.0"	20.3"	31.8"	4.9"	1.0"	3.8"	400
30PB1S	20.5"	29.0"	32.3"	25.2"	10.5"	6.8"	37.3"	8.0"	28.1"	44.3"	6.6"	1.3"	3.8"	890
40PB1S	30.0"	34.0"	43.8"	33.8"	12.8"	7.3"	48.8"	10.0"	41.9"	63.8"	8.5"	1.3"	4.8"	2000
50PB1S	39.0"	43.0"	56.3"	35.9"	15.4"	9.0"	55.9"	15.0"	50.1"	78.3"	10.3"	1.5"	4.8"	2530
60PB1S	43.0"	47.0"	56.3"	39.8"	15.7"	11.0"	59.8"	15.0"	50.1"	78.3"	13.3"	1.8"	4.8"	3240
20MD1S	4.0"	12.0"	15.0"	23.0"	20.1"	5.8"	32.1"	7.0"	20.3"	31.8"	5.0"	4.8"	-	350
25/30MD1S	5.0"	14.0"	18.0"	32.3"	23.4"	6.8"	34.3"	7.0"	28.1"	44.3"	7.0"	3.7"	-	770
35/40MD1S	6.0"	18.0"	22.0"	43.8"	28.1"	7.3"	45.6"	10.0"	41.9"	63.8"	8.6"	7.4"	-	1740
45/50MD1S	7.0"	24.0"	30.0"	56.3"	36.1"	9.0"	57.1"	15.0"	50.1"	78.3"	10.0"	5.8"	-	2200
55/60/65MD1S	10.3"	23.8"	28.8"	56.3"	34.0"	11.0"	57.5"	15.0"	50.1"	78.3"	11.0"	8.3"	-	2820

 $<sup>\</sup>textbf{1} \ \ \text{Net weight does not include motor, impeller or shafting beyond mounting surface, all weights are in pounds and are approximate}$ 



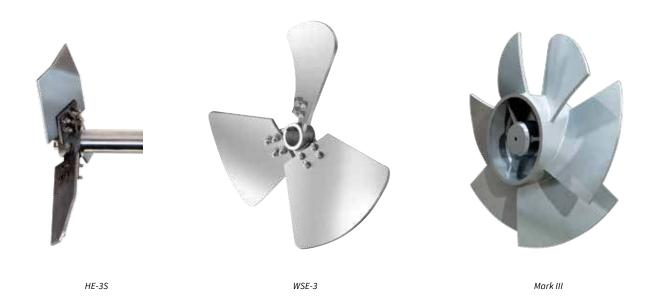
## Advanced Impeller Technology

The premier impeller for our side entering units is the WSE-3 which provides high pumping and low shear rates.

This proven performer offers:

- Reduced wear through lower tip speeds
- Hydrodynamic design for greater cavitation resistance than other impeller designs
- Easier maintenance with bolted blade construction
- High efficiency for maximum pumping action resulting from its hydrofoil design

In addition to the WSE-3 impeller, we also offer the Mark III or HE-3S upon request. Each impeller offers unique performance characteristics for specific application requirements.



## Industry Leading Aftermarket and Technical Support

• Extensive network of factory trained field sales representatives and in house application engineers

• Experienced application specialists provide effective fluid mixing solutions

• Superior field technical support and an extensive inventory of replacement parts available

• Call +1-937-926-1724

#### **Sales Facilities**

US Ohio +1 937 454 3200 chemineer@nov.com

US North Andover +1 978 687 0101 navinfo@nov.com

United Kingdom +44 1332 363 175 chemineeruk@nov.com

China

+86 21 6124 0001 chemineercn@nov.com

Singapore +65 6271 1121 chemineeruk@nov.com

Mexico

+52 55 3300 5370

chemineerventasmx@nov.com

Austria +43 1 8923481 chemineeruk@nov.com

**Manufacturing Facilities** 

US

+1 937 454 3200 chemineer@nov.com

United Kingdom +44 1332 363 175 chemineeruk@nov.com

China

+86 21 6124 0001 chemineercn@nov.com

National Oilwell Varco has produced this brochure for general information only, and it is not intended for design purposes. Although every effort has been made to maintain the accuracy and reliability of its contents, National Oilwell Varco in no way assumes responsibility for liability for any loss, damage or injury resulting from the use of information and data herein. All applications for the material described are at the user's risk and are the user's responsibility.

#### **Corporate Headquarters**

7909 Parkwood Circle Drive Houston, Texas 77036 USA

© 2015 National Oilwell Varco | All Rights Reserved

